## Equity Research Company Update

September 1, 2006

Stock Rating:

## **Sector Underperformer**

#### Sector Weighting:

## **Underweight**

12-18 mo. Price Target	\$6.50
DTC-TSX (9/1/06)	\$7.02
Key Indices: Toronto	
3-5-Yr. EPS Gr. Rate (E)	NM
52-week Range	\$4.70-\$8.76
Shares Outstanding	231.3M
Float	230.5M Shrs
Avg. Daily Trading Vol.	1,217,000
Market Capitalization	\$1,623.9M
Dividend/Div Yield	Nil / Nil
Fiscal Year Ends	December
Book Value	\$6.73 per Shr
2006 ROE (E)	NM
LT Debt	\$2,176.0M
Preferred	\$34.00M
Common Equity	\$1,556.0M
Convertible Available	No

Earnings Per Share	Prev	Current
2005		(\$0.37A)
2006		(\$0.09E)
2007		\$0.14E
P/E		
2005		NM
2006		NM
2007		50.1x

Paper & Forest Products

## Domtar Inc.

The New Domtar: An Initial Look

- Weyerhaeuser's fine paper business is being merged with all of Domtar to create a new Domtar, with the deal closing expected in Q1/07. Domtar is effectively being sold without a premium, but this is likely the best that can be expected.
- We believe that this deal creates shareholder value due to: 1) US\$200 million in synergies; and 2) a liquidity premium due to increased market capitalization to roughly US\$3.4 billion. It also creates a stronger balance sheet and decreases leverage to a strong Canadian dollar.
- Since the new Domtar will be incorporated in the U.S., the stock will be removed from Canadian stock indices. Therefore, we expect some index selling by Canadian institutions. However, Domtar will be distinguished by the fact it offers almost 5x the leverage to changes in UFS prices as does IP.
- Based on the limited financial information available on the Weyerhaeuser assets being merged, it seems that the split of new Domtar ownership between Domtar and Weyerhaeuser shareholders is fair.

#### **Stock Price Performance**



Source: Reuters

All figures in Canadian dollars, unless otherwise stated.

06-64501 © 2006

#### **Company Description**

Domtar Inc. is an integrated manufacturer of fine papers, packaging, pulp and forest products.

#### www.domtar.com

Don Roberts
1 (613) 564-0827
Don.Roberts@cibc.ca

Herve Carreau, CFA 1 (514) 847-6420 Herve.Carreau@cibc.ca

Jonathan Lethbridge, CFA

1 (514) 847-6423 Jonathan.Lethbridge@cibc.ca CIBC World Markets does and seeks to do business with companies covered in its research reports. As a result, investors should be aware that the firm may have a conflict of interest that could affect the objectivity of this report. Investors should consider this report as only a single factor in making their investment decision.

See "Important Disclosures" section at the end of this report for important required disclosures, including potential conflicts of interest.

See "Price Target Calculation" and "Key Risks to Price Target" sections at the end of this report, where applicable.

## The Deal Structure

Weyerhaeuser's (WY-SP) fine paper business is being merged with all of Domtar (DTC-SU) to create a new Domtar, with the deal closing expected in Q1/07. Domtar is effectively being sold without a premium, but this is likely the best that can be expected.

The combination is subject to approvals by Domtar shareholders by a special resolution, the Superior Court of Quebec, and appropriate regulatory and other authorities, as well as to customary closing conditions. Importantly, the Caisse de dépôt, which owns roughly 15% of Domtar, has already expressed its tentative support for the transaction.

Under the terms of the agreement, Weyerhaeuser will distribute ownership of the fine paper business to its shareholders in either a spin-off or split-off transaction. Weyerhaeuser will determine which approach it will take prior to closing the transaction. A spin-off would involve a pro-rata distribution of shares to Weyerhaeuser shareholders. In a spin-off, Weyerhaeuser shareholders would receive a pro-rata distribution of approximately 1.14 shares of the new company for each share of Weyerhaeuser that they own. A split-off would provide Weyerhaeuser shareholders the option to elect to exchange Weyerhaeuser shares for stock in the new Domtar.

Since the new Domtar will be incorporated in the U.S., we expect the stock to be removed from Canadian stock indices (but eventually added to the U.S. indices). As a result, we estimate that Canadian index-related selling should be around 15-18 million shares (or 21x-26x average recent daily volume). While this will likely only occur when the deal is closed in Q1/07, hedge funds will be shorting the stock in the interim in anticipation of this occurring. Once the deal closes, we also expect some natural selling of the new Domtar as investors in a US\$14 billion cap "solid wood" company may not be interested in owning a US\$3 billion cap "paper" company. The overhang on Weyerhaeuser's side will be more limited if the split-off option is chosen.

## The Valuation

Using Domtar's closing share price of \$7.65 prior to the announcement, the stock is valued at:

- 14.0x latest-12-month EBITDA
- 8.1x Q2/2006 EBITDA
- 11.1x 2005 EBITDA
- 9.2x 2006E EBITDA
- 7.0x 2007F FBITDA
- 8.3x normalized EBITDA

Based on the limited financial information available on the Weyerhaeuser assets being merged, it seems that the split of new Domtar ownership between Domtar and Weyerhaeuser shareholders is fair. In O2/2006, the only EBITDA available for Weyerhaeuser assets, Domtar would have represented 53% of the combined EBITDA, whereas it will represent 52% of the new total enterprise value (TEV) (see Exhibit 1). Because it is being merged with a higher debt level, Domtar shareholders will own only 45% of the new Domtar. Leveraging the Weyerhaeuser assets further prior to the merger could have increased the representation of Domtar shareholders, but one of the goals of the transaction is to have a resulting company with a stronger balance sheet than that of the old Domtar.

In addition, given the Reverse Morris Trust structure used in the deal, our understanding is that it was necessary for Weyerhaeuser shareholders to have a majority of the new entity in order for this to be a tax-free transaction.

Exhibit 1. Pro Forma Financial Highlights (Q2/2006 Annualized In US\$)

	Domtar Including Norampac	Weyerhaeuser Paper Assets	New Domtar
Sales	\$4,126	\$3,000	\$7,126
EBITDA	\$434	\$380	\$814
EBITDA Margin	10.5%	12.7%	11.4%
Debt	\$1,935	\$1,350	\$3,285
Market Cap	\$1,574	\$1,913	\$3,487
TEV	\$3,509	\$3,263	\$6,772
% Of TEV	52%	48%	100%
% Of EBITDA	53%	47%	100%
Debt To Capital Ratio At Market	55%	41%	49%
TEV To EBITDA	8.1	8.6	8.3

Source: Company reports and CIBC World Markets Inc.

## The Financial Impact

Based on annualized Q2/06 results, the new entity would have generated US\$7.1 billion in sales and US\$814 million in EBITDA and carried US\$3.3 billion in debt. While the Weyerhaeuser assets would have contributed US\$380 million in EBITDA, this reflects US\$334 million in depreciation and amortization. As a result, on an EBIT basis, the Weyerhaeuser assets would have contributed only US\$46 million. However, note that there was significant downtime at some of these assets over this period, which reduced the EBIT.

We think this deal creates shareholder value due: to 1) US\$200 million in synergies; and 2) a liquidity premium due to increased market capitalization to roughly US\$3.5 billion. It also creates a stronger balance sheet and decreases leverage to a strong Canadian dollar. We estimate that the debt/capital ratio will improve from 55% to 49% based on the market value of the equity, and that the EPS sensitivity to changes in the C\$/US\$ exchange rate will fall by more than half.

Appendix 1 provides our initial estimate of the 2007 pro forma income statement for the new Domtar in Canadian dollars assuming that the transaction occurs on December 31, 2006. We emphasize that only a limited amount of financial information is available at this time, and expect to refine our estimates once the circular is distributed in November. In terms of hard numbers, we only have one quarter of annualized data (Q2/06) for both businesses (and even that quarter was not very representative due to unusual operating conditions). We are hampered by the fact that the bundle of assets coming over from Weyerhaeuser is not the same as what was historically represented in that company's segmented results.

Based on our conservative forecasts, we estimate that the transaction will be slightly dilutive to 2007E EPS with the limited amount of financial information available at this time. Our forecasts assume an uncoated freesheet (UFS) price of US\$800/tonne in 2007 compared to the current price of US\$850/ton. Our forecasts also assume that one-third of the synergies will be realized in 2007. As a result, we reduced our 2007E EPS estimate from \$0.16 to \$0.14 on August 23.

Largely because of the expected synergies, our price target for the new Domtar is \$6.50, compared to our price target of \$6.00 for the old Domtar. Despite the improved liquidity, our target multiple stays at 6.0x. We maintain our Sector Underperformer rating.

## A New Leader

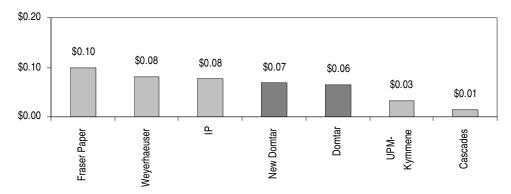
There is no question that the announced merger will create one of the largest UFS paper producers in the world. It will have:

- More than 5.2 million tons of fine paper capacity at 16 paper mills.
- 240,000 tons of coated groundwood (CGW) capacity at one mill.
- Approximately 1.6 million tonnes of pulp capacity (plus 330,000 tpy that is indefinitely idled), including two market pulp mills.
- Relationships with more than 100 independent merchants at some 350 locations.
- Domtar's paper merchants, with 27 locations.
- 1.3 Bfbm of lumber capacity at 10 sawmills.
- 50% ownership of Norampac, the largest paperboard company in Canada.

With 5.2 million tons of fine paper capacity, the company will have a 33% share of the North American market. While imports of fine paper into North America have historically been low, increasing offshore capacity and the threat of imports will be a discipline on any exercise of pricing power.

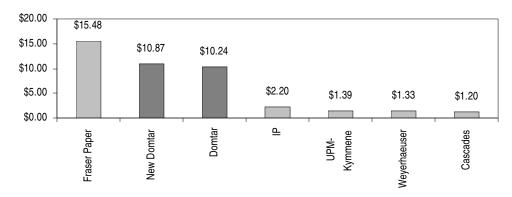
Although Domtar will be roughly doubling its paper capacity, the EPS sensitivity and leverage to changes in UFS prices will remain basically unchanged given the new shares that will be issued (see Exhibits 2 and 3). When the amount of capital invested in all the stocks is held constant, the leverage metric indicates that Domtar offers almost 5x the leverage to UFS prices as International Paper. Only the much smaller Fraser Paper offers greater leverage to changes in this commodity price.

Exhibit 2. EPS Sensitivity To A US\$10/ton Change In UFS Prices



Source: Company reports and CIBC World Markets Inc.

Exhibit 3. Leverage Per US\$1,000 Invested To The Price Of UFS

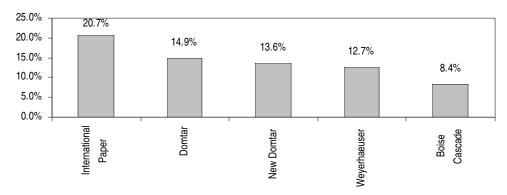


Source: Company reports and CIBC World Markets Inc.

Domtar President and CEO Raymond Royer will lead an organization of 14,000 employees with a management team consisting of executives from Weyerhaeuser paper operations and Domtar. This team includes Marvin Cooper, Weyerhaeuser senior vice president, Cellulose Fiber & White Paper, Containerboard Manufacturing and Engineering, who will become chief operating officer (COO) of the new company. The new Domtar will have its head office in Montreal, Quebec, while the headquarters of operations will be in Fort Mill, SC. The new Domtar will be incorporated in the U.S.

Focusing on the pulp and paper segments of the large fine paper franchises, it appears that International Paper (IP–SP) has the low-cost franchise based on Q2 earnings (see Exhibit 4). However, it should be noted that the mix between pulp, UFS and coated paper is different from one company to another.

**Exhibit 4. Q2 EBITDA Margins Of Fine Paper Segments** 



Source: Company reports and CIBC World Markets Inc.

Exhibit 5 summarizes all of the production facilities of the new company, and capacity at each mill. Note that we have also provided an estimate of where each mill sits on the industry cost curve. Management asserts that six of the company's UFS mills (e.g., Ashdown, Hawesville, Kingsport, Bennettsville, Johnsonburg, Windsor) are world-class facilities, and we agree that the first three are in the lowest quartile of the North American cost curve.

**Exhibit 5. The New Domtar** 

		Capacity				Capacity			
	Estimated Position On Cost Curves (Quartile) North America Cash Costs	Number Of Machines	Avg. Size Of Machines	Canada	U.S.	Total	Domtar	Weyco Assets	Total
Uncoated Freesheet (thousand short tons)									
Ashdown, AR	1st	4	225		900	900	900		900
Bennetsville, SC	2nd	1	370		370	370		370	370
Dryden, ON (one machine down, not shown in capacity)	2nd	1	330	330		330		330	330
Espanola, ON	Specialties, 2nd	2	50	100		100	100		100
Hawesville, KY	1st	2	300		600	600		600	600
Johnsonburg, PA	2nd	2	180		360	360		360	360
Kingsport, TN	1st	1	410		410	410		410	410
Nekoosa, WI	2nd	3	67		200	200	200		200
Plymouth, NC	1st	2	235		470	470		470	470
Port Edwards, WI	3rd	4	50		200	200	200		200
Port Huron, MI	Specialties, 4th	4	25		100	100	100		100
Rothschild, WI	3rd	1	140		140	140		140	140
Prince Albert, SK (shut down indefinitely)	4th	1	290	290		290		290	290
Windsor, QC	2nd	2	300	600		600	600		600
Woodland, ME	2nd	1	100		100	100	100		100
Total				1,320	3,850	5,170	2,200	2,970	5,170
Coated Freesheet (thousand short tons)									
Hull, QC	NA	1	100	100		100	100		100
Coated Groundwood (thousand short tons)	Global Cost Curve Del. Chicago								
Columbus, MS	1st				240	240		240	240
Pulp Mills (thousand metric tonnes)	Global Softwood Curve Del. Rotterdam								
Ashdown, AR	1st				190	190	190		190
Bennettsville, SC	2nd				90	90		90	90
Dryden, ON (currently idled)	4th			50		50		50	50
Espanola, ON	4th			240		240	240		240
Hawesville, KY	2nd				100	100		100	100
Kamloops, BC	3rd, worst in BC Interior			450		450		450	450
Lebel-sur-Quevillon, QC (shut down indefinitely)	4th			290		290	290		290
Plymouth, NC	2nd				160	160		160	160
Prince Albert, SK (shut down indefinitely)	4th			120		120		120	120
Woodland, ME	Hardwood, NA				240	240	240		240
Total Market Pulp			-	1,150	780	1,930	960	970	1,930
Total Pulp & Paper (short tons)			-	2,688	4,710	7,397	3,358	4,039	7,397
Distribution				36%	64%	100%	45%	55%	100%
Paper Converting & Forms (thousand short tons)	NA				1,820			1,820	
Lumber (Mfbm)	North America Cash Cost								
9 sawmills in Eastern Canada, 1 in Saskatchewan	4th on average			1,300		1,300	1,100	200	1,300
Packaging (thousand short tons)	N/A					4 000	4 000		4 000
50% of Norampac	NA					1,600	1,600		1,600
Source: RISI, Company reports and CIBC World Markets Inc.									

We think the UFS mills (and perhaps the one sawmill in Ontario) are a good fit with Domtar's existing operations. However, we do not see the case for acquiring the market pulp mill in Kamloops, B.C. or the CGW mill in Columbus, MS.

• The Kamloops mill is estimated to be the one of the highest cost softwood kraft mills in the B.C. interior, and its long-term future is in question. It is also in a region in which Domtar has no existing operations, and produces a product that is not core to the company.

- The Columbus facility will be the only producer of CGW paper in the company. Furthermore, the site will continue to be shared with Weyerhaeuser, which is retaining ownership of the fluff pulp operation. Given the joint ownership of the overall site, the prospective buyers for the paper operation are very limited.
- Our conclusion is that in order for Domtar to complete this transaction, it
  had to adopt two orphans (or arguably three, if you include the sawmill in
  Big River, Saskatchewan).

## Commodity Outlook – A Challenging Segment Where Further Actions Might Be Needed

A relevant question to ask is whether exposure to UFS paper is a good thing at this point in time. Having increased by US\$150/ton so far this year, the price of the benchmark offset role is currently around US\$850. Furthermore, both Weyerhaeuser and Boise have announced a further US\$40/ton increase for September. Although earnings have clearly lagged, prices are now above our "normalized" estimate of US\$725/ton and we expect them to average US\$800/ton in 2007.

We maintain that the recent strength in UFS prices is primarily due to capacity closures rather than robust demand. The latest data show North American UFS demand fell 4.3% year over year in July and 1.3% year to date. On the other hand, North American UFS capacity has fallen by roughly 10% since the beginning of 2005 due to capacity closures.

The declining growth in North American demand for UFS paper is mainly due to its maturity. Going forward, we estimate the secular growth to be roughly 1%. The cut-size grade is the largest segment of the UFS market, accounting for approximately 40% of the total and growing at a slightly faster rate. However, its growth rate has also declined in recent years due to a range of factors (e.g., declining use of paper in offices due to greater use of email; general cost saving measures; decline in printed forms; substitution of coated grades for uncoated grades in advertising applications.) The growth in cut-size demand is somewhat counter-balanced by a decline in demand for forms bond, offset and computer printout paper — three grades in which the new Domtar has a greater than industry average focus.

We think further closures of UFS capacity are required to ensure the long-term profitability of the company. However, management is not discussing any closures at this point. To some extent, this is understandable since the most obvious closures in these two companies have already taken place. Nonetheless, we think many investors were hoping further industry consolidation would lead to more rationalization and higher operating rates.

If the demand for UFS paper continues to decline as expected, the most logical closure candidates for the new Domtar are likely the mills in Rothschild, WI and Dryden, Ontario. Both of these mills currently belong to Weyerhaeuser, and the future of the latter is heavily influenced by the outlook for the Canadian dollar and energy prices in Ontario. With seven small machines in total at the Domtar mills in Nekoosa and Port Edwards, we would also expect some additional rationalization in Wisconsin. Note that we do not expect the 290,000-tpy UFS machine in Prince Albert, Saskatchewan, which is shut down indefinitely, will ever be restarted.

The new COO has an excellent track record of accelerating creep capacity after M&A activity. However, given the large size of the new Domtar, this could serve to exacerbate the problem of excess industry capacity.

## **Price Target Calculation**

Based on a multiple of 6.0x our blended EBITDA estimate (25% of 2006E EBITDA and 75% of 2007E EBITDA), we have a price target of \$6.50 on Domtar. Our target multiple is at a premium to the average historical valuation in Canada due to the company's higher liquidity.

## **Key Risks To Price Target**

Potential risks to our price target include a weaker-than-expected U.S. economy, which would prevent pulp and paper prices from moving higher, and the volatility in the Canadian/U.S. exchange rate.

# **Appendix 1. Financial Statements**

Exhibit 6. Income Statement (C\$	er share)		
	2005A	2006E	2007E
Sales	\$4,966.0	\$4,663.4	\$7,355.7
Cost Of Sales	\$5,054.0	\$4,243.0	\$6,282.2
EBITDA	(\$88.0)	\$420.4	\$1,073.6
Depreciation	\$375.0	\$314.0	\$684.3
Operating Profit	(\$463.0)	\$106.4	\$389.3
Other Expenses (Gains)	\$0.0	\$0.0	\$0.0
Financial Expenses	\$150.0	\$155.0	\$276.4
Earnings Before Income Taxes	(\$613.0)	(\$48.6)	\$112.9
Income Taxes	(\$225.0)	(\$26.5)	\$39.5
Minority Interest	\$0.0	\$0.0	\$0.0
Net Earnings	(\$388.0)	(\$22.1)	\$73.4
Net Earnings Per Common Share (Fully Diluted)	(\$1.69)	(\$0.10)	\$0.14
EPS Before Unusual Items	(\$0.37)	(\$0.09)	\$0.14
Weighted Average Number Of Common Shares	229.7	230.2	512.0
Source: Company reports and CIBC World Markets Inc.			

	2005A	2006E	2007E
Cash Flow Form Operations			
Net Income	(\$388.0)	(\$22.1)	\$73.4
Depreciation	\$375.0	\$314.0	\$684.3
Deferred Income Taxes	(\$238.0)	(\$26.5)	\$39.5
Other	\$5.0	\$0.0	\$0.0
Minority Interest	\$0.0	\$0.0	\$0.0
Change In Non-cash Working Capital	(\$57.0)	\$54.4	(\$138.0)
_	(\$303.0)	\$319.8	\$659.1
Investing Activities	\$159.0	(\$4,188.2)	(\$450.0)
Financing Activities	\$176.0	\$3,734.7	(\$3.0)
Increase (Decrease) In Cash	\$32.0	(\$133.7)	\$206.1

Source: Company reports and CIBC World Markets Inc.

Exhibit 8. Balance Sheet (C\$ mlns.)

	2005A	2006E	2007E
Assets			
Cash	\$62.0	\$0.0	\$134.4
Other Current Assets	\$1,036.0	\$942.0	\$1,433.0
Total Current Assets	\$1,098.0	\$942.0	\$1,567.3
Property, Plant & Equipment	\$3,634.0	\$7,437.0	\$7,202.7
Goodwill	\$92.0	\$92.0	\$92.0
Investments	\$0.0	\$0.0	\$0.0
Other Assets	\$309.0	\$380.2	\$380.2
Total Assets	\$5,133.0	\$8,851.2	\$9,242.3
Bank Indebtedness	\$0.0	\$71.7	\$0.0
Other Current Liabilities	\$680.0	\$640.3	\$993.3
Current Portion Of Long-term Debt	\$2.0	\$2.0	\$59.0
Total Current Liabilities	\$682.0	\$714.0	\$1,052.3
Long-term Debt	\$2,257.0	\$3,843.0	\$3,784.0
Other Long-term Liabilities	\$331.0	\$331.0	\$331.0
Deferred Income Taxes	\$254.0	\$227.5	\$267.0
Minority Interest	\$0.0	\$0.0	\$0.0
Total Liabilities	\$3,524.0	\$5,115.6	\$5,434.3
Common Shares	\$1,783.0	\$3,932.7	\$3,932.7
Preferred Shares	\$36.0	\$36.0	\$36.0
Retained Earnings	(\$19.0)	(\$42.1)	\$30.3
Surplus	(\$191.0)	(\$191.0)	(\$191.0)
Total Shareholders' Equity	\$1,609.0	\$3,735.6	\$3,808.0
Total Liabilities And Shareholders' Equity	\$5,133.0	\$8,851.2	\$9,242.3
Share Outstanding (mlns.)	227.7	227.7	227.7
Book Value	\$6.91	\$16.25	\$16.57
Total Debt To Total Capital	58%	51%	49%

Source: Company reports and CIBC World Markets Inc.

## **Our EPS estimates are shown below:**

	1 Qtr.	2 Qtr.	3 Qtr.	4 Qtr.	Yearly
2005 Current	\$0.04A	\$0.01A	(\$0.17A)	(\$0.25A)	(\$0.37A)
2006 Current	(\$0.13A)	\$0.01A	\$0.02E	\$0.01E	(\$0.09E)
2007 Current					\$0.14E

#### **IMPORTANT DISCLOSURES:**

Analyst Certification: Each CIBC World Markets research analyst named on the front page of this research report, or at the beginning of any subsection hereof, hereby certifies that (i) the recommendations and opinions expressed herein accurately reflect such research analyst's personal views about the company and securities that are the subject of this report and all other companies and securities mentioned in this report that are covered by such research analyst and (ii) no part of the research analyst's compensation was, is, or will be, directly or indirectly, related to the specific recommendations or views expressed by such research analyst in this report.

Potential Conflicts of Interest: Equity research analysts employed by CIBC World Markets are compensated from revenues generated by various CIBC World Markets businesses, including the CIBC World Markets Investment Banking Department within the Corporate and Leveraged Finance Division. Research analysts do not receive compensation based upon revenues from specific investment banking transactions. CIBC World Markets generally prohibits any research analyst and any member of his or her household from executing trades in the securities of a company that such research analyst covers. Additionally, CIBC World Markets generally prohibits any research analyst from serving as an officer, director or advisory board member of a company that such analyst covers.

In addition to 1% ownership positions in covered companies that are required to be specifically disclosed in this report, CIBC World Markets may have a long position of less than 1% or a short position or deal as principal in the securities discussed herein, related securities or in options, futures or other derivative instruments based thereon.

Recipients of this report are advised that any or all of the foregoing arrangements, as well as more specific disclosures set forth below, may at times give rise to potential conflicts of interest.

## **Important Disclosure Footnotes for Domtar Inc. (DTC)**

- Domtar Inc. is a client for which a CIBC World Markets company has performed investment banking services 2a in the past 12 months.
- 2d CIBC World Markets Corp. has received compensation for investment banking services from Domtar Inc. in the past 12 months.
- 2q CIBC World Markets Inc. expects to receive or intends to seek compensation for investment banking services from Domtar Inc. in the next 3 months.
- CIBC World Markets Corp., CIBC World Markets Inc., and their affiliates, in the aggregate, beneficially own 1% 7 or more of a class of equity securities issued by Domtar Inc.

# Important Disclosure Footnotes for Companies Mentioned in this Report that Are Covered by CIBC World Markets:

#### Stock Prices as of 09/01/2006:

Cascades Inc. (2a, 2e, 2g, 4a, 4b, 7) (CAS-TSX, \$12.25, Sector Performer) Fraser Papers (2g) (FPS-TSX, \$7.20, Sector Underperformer) International Paper Co. (IP-NYSE, US\$34.97, Sector Performer) Weyerhaeuser Co. (2a, 2e) (WY-NYSE, US\$62.37, Sector Performer)

#### **Companies Mentioned in this Report that Are Not Covered by CIBC World Markets:**

#### **Stock Prices as of 09/01/2006:**

UPM-Kymmene Corp. (UPM-NYSE, US\$23.65, Not Rated)

Important disclosure footnotes that correspond to the footnotes in this table may be found in the "Key to Important Disclosure Footnotes" section of this report.

#### **Key to Important Disclosure Footnotes:**

- 1 CIBC World Markets Corp. makes a market in the securities of this company.
- 2a This company is a client for which a CIBC World Markets company has performed investment banking services in the past 12 months.
- 2b CIBC World Markets Corp. has managed or co-managed a public offering of securities for this company in the past 12 months.
- 2c CIBC World Markets Inc. has managed or co-managed a public offering of securities for this company in the past 12 months.
- 2d CIBC World Markets Corp. has received compensation for investment banking services from this company in the past 12 months.
- 2e CIBC World Markets Inc. has received compensation for investment banking services from this company in the past 12 months.
- 2f CIBC World Markets Corp. expects to receive or intends to seek compensation for investment banking services from this company in the next 3 months.
- 2g CIBC World Markets Inc. expects to receive or intends to seek compensation for investment banking services from this company in the next 3 months.
- This company is a client for which a CIBC World Markets company has performed non-investment banking, securities-related services in the past 12 months.
- 3b CIBC World Markets Corp. has received compensation for non-investment banking, securities-related services from this company in the past 12 months.
- 3c CIBC World Markets Inc. has received compensation for non-investment banking, securities-related services from this company in the past 12 months.
- 4a This company is a client for which a CIBC World Markets company has performed non-investment banking, non-securities-related services in the past 12 months.
- 4b CIBC World Markets Corp. has received compensation for non-investment banking, non-securities-related services from this company in the past 12 months.
- 4c CIBC World Markets Inc. has received compensation for non-investment banking, non-securities-related services from this company in the past 12 months.
- The CIBC World Markets Corp. analyst(s) who covers this company also has a long position in its common equity securities.
- A member of the household of a CIBC World Markets Corp. research analyst who covers this company has a long position in the common equity securities of this company.
- 6a The CIBC World Markets Inc. fundamental analyst(s) who covers this company also has a long position in its common equity securities.
- A member of the household of a CIBC World Markets Inc. fundamental research analyst who covers this company has a long position in the common equity securities of this company.
- 7 CIBC World Markets Corp., CIBC World Markets Inc., and their affiliates, in the aggregate, beneficially own 1% or more of a class of equity securities issued by this company.
- A partner, director or officer of CIBC World Markets Inc. or any analyst involved in the preparation of this research report has provided services to this company for remuneration in the past 12 months.
- A senior executive member or director of Canadian Imperial Bank of Commerce ("CIBC"), the parent company to CIBC World Markets Inc. and CIBC World Markets Corp., or a member of his/her household is an officer, director or advisory board member of this company or one of its subsidiaries.
- 10 Canadian Imperial Bank of Commerce ("CIBC"), the parent company to CIBC World Markets Inc. and CIBC World Markets Corp., has a significant credit relationship with this company.
- 11 The equity securities of this company are restricted voting shares.
- The equity securities of this company are subordinate voting shares.
- 13 The equity securities of this company are non-voting shares.
- 14 The equity securities of this company are limited voting shares.

### **CIBC World Markets Price Chart**



#### HISTORICAL PERFORMANCE OF CIBC WORLD MARKETS' RECOMMENDATIONS FOR DOMTAR INC. (DTC)

Date	Change Type	Closing Price	Rating	Price Target	Coverage
10/15/2003	•	15.36	SP	17.50	Don Roberts
06/04/2004	<b>A</b>	17.08	SP	19.00	Don Roberts
02/06/2005	<b>A</b> •	11.83	SO	16.00	Don Roberts
06/07/2005	<b>A</b>	9.25	SO	12.00	Don Roberts
07/27/2005	<b>A</b>	9.11	SO	12.50	Don Roberts
09/14/2005	<b>A</b>	8.47	SO	11.00	Don Roberts
10/27/2005	<b>A</b>	5.25	SO	9.00	Don Roberts
03/09/2006	A.	6.93	SP	6.50	Don Roberts
04/18/2006	•	8.01	SU	6.50	Don Roberts
05/29/2006	<b>A</b>	7.34	SU	6.00	Don Roberts
08/23/2006	A	7.43	SU	6.50	Don Roberts

## **CIBC World Markets' Stock Rating System**

Abbreviation	Rating	Description
Stock Ratings		
SO	Sector Outperformer	Stock is expected to outperform the sector during the next 12-18 months.
SP	Sector Performer	Stock is expected to perform in line with the sector during the next 12-18 months.
SU	Sector Underperformer	Stock is expected to underperform the sector during the next 12-18 months.
NR	Not Rated	CIBC World Markets does not maintain an investment recommendation on the stock.
R	Restricted	CIBC World Markets is restricted*** from rating the stock.
Sector Weightings	5**	
0	Overweight	Sector is expected to outperform the broader market averages.
M	Market Weight	Sector is expected to equal the performance of the broader market averages.
U	Underweight	Sector is expected to underperform the broader market averages.
NA	None	Sector rating is not applicable.

<sup>\*\*</sup>Broader market averages refer to the S&P 500 in the U.S. and the S&P/TSX Composite in Canada.

#### Ratings Distribution\*: CIBC World Markets' Coverage Universe

(as of 01 Sep 2006)	Count	Percent	Inv. Banking Relationships	Count	Percent
Sector Outperformer (Buy)	315	40.0%	Sector Outperformer (Buy)	166	52.7%
Sector Performer (Hold/Neutral)	385	48.9%	Sector Performer (Hold/Neutral)	185	48.1%
Sector Underperformer (Sell)	60	7.6%	Sector Underperformer (Sell)	28	46.7%
Restricted	21	2.7%	Restricted	18	85.7%

#### Ratings Distribution: Paper & Forest Products Coverage Universe

(as of 01 Sep 2006)	Count	Percent	Inv. Banking Relationships	Count	Percent
Sector Outperformer (Buy)	2	14.3%	Sector Outperformer (Buy)	2	100.0%
Sector Performer (Hold/Neutral)	8	57.1%	Sector Performer (Hold/Neutral)	4	50.0%
Sector Underperformer (Sell)	3	21.4%	Sector Underperformer (Sell)	3	100.0%
Restricted	1	7.1%	Restricted	1	100.0%

Paper & Forest Products Sector includes the following tickers: A, BOW, CAS, CFP, CTL, DTC, FPS, IFP.A, IP, LPX, NBD, TBC, WFT, WY.

Important disclosures required by IDA Policy 11, including potential conflicts of interest information, our system for rating investment opportunities and our dissemination policy can be obtained by visiting CIBC World Markets on the web at http://research.cibcwm.com/res/Policies/Policies.html or by writing to CIBC World Markets Inc., BCE Place, 161 Bay Street, 4th Floor, Toronto, Ontario M5J 2S8, Attention: Research Disclosures Request.

<sup>&</sup>quot;Speculative" indicates that an investment in this security involves a high amount of risk due to volatility and/or liquidity issues.

<sup>\*\*\*</sup>Restricted due to a potential conflict of interest.

<sup>\*</sup>Although the investment recommendations within the three-tiered, relative stock rating system utilized by CIBC World Markets do not correlate to buy, hold and sell recommendations, for the purposes of complying with NYSE and NASD rules, CIBC World Markets has assigned buy ratings to securities rated Sector Outperformer, hold ratings to securities rated Sector Performer, and sell ratings to securities rated Sector Underperformer without taking into consideration the analyst's sector weighting.

## **Legal Disclaimer**

This report is issued and approved for distribution by (i) in the United States, CIBC World Markets Corp., a member of the New York Stock Exchange ("NYSE"), NASD and SIPC, (ii) in Canada, CIBC World Markets Inc., a member of the Investment Dealers Association ("IDA"), the Toronto Stock Exchange, the TSX Venture Exchange and CIPF, (iii) in the United Kingdom, CIBC World Markets plc, which is regulated by the Financial Services Authority ("FSA"), and (iv) in Australia, CIBC World Markets Australia Limited, a member of the Australian Stock Exchange and regulated by the ASIC (collectively, "CIBC World Markets"). This report is provided, for informational purposes only, to institutional investor clients of CIBC World Markets in the United States and Canada and retail clients of CIBC World Markets in Canada, and does not constitute an offer or solicitation to buy or sell any securities discussed herein in any jurisdiction where such offer or solicitation would be prohibited. This document and any of the products and information contained herein are not intended for the use of private investors in the United Kingdom. Such investors will not be able to enter into agreements or purchase products mentioned herein from CIBC World Markets plc. The comments and views expressed in this document are meant for the general interests of clients of CIBC World Markets Australia Limited.

The securities mentioned in this report may not be suitable for all types of investors. This report does not take into account the investment objectives, financial situation or specific needs of any particular client of CIBC World Markets. Recipients should consider this report as only a single factor in making an investment decision and should not rely solely on investment recommendations contained herein, if any, as a substitution for the exercise of independent judgment of the merits and risks of investments. The analyst writing the report is not a person or company with actual, implied or apparent authority to act on behalf of any issuer mentioned in the report. Before making an investment decision with respect to any security recommended in this report, the recipient should consider whether such recommendation is appropriate given the recipient's particular investment needs, objectives and financial circumstances. CIBC World Markets suggests that, prior to acting on any of the recommendations herein, Canadian retail clients of CIBC World Markets contact one of our client advisers in your jurisdiction to discuss your particular circumstances. Non-client recipients of this report who are not institutional investor clients of CIBC World Markets should consult with an independent financial advisor prior to making any investment decision based on this report or for any necessary explanation of its contents. CIBC World Markets will not treat non-client recipients as its clients solely by virtue of their receiving this report.

Past performance is not a guarantee of future results, and no representation or warranty, express or implied, is made regarding future performance of any security mentioned in this report. The price of the securities mentioned in this report and the income they produce may fluctuate and/or be adversely affected by exchange rates, and investors may realize losses on investments in such securities, including the loss of investment principal. CIBC World Markets accepts no liability for any loss arising from the use of information contained in this report, except to the extent that liability may arise under specific statutes or regulations applicable to CIBC World Markets.

Information, opinions and statistical data contained in this report were obtained or derived from sources believed to be reliable, but CIBC World Markets does not represent that any such information, opinion or statistical data is accurate or complete (with the exception of information contained in the Important Disclosures section of this report provided by CIBC World Markets or individual research analysts), and they should not be relied upon as such. All estimates, opinions and recommendations expressed herein constitute judgments as of the date of this report and are subject to change without notice.

Nothing in this report constitutes legal, accounting or tax advice. Since the levels and bases of taxation can change, any reference in this report to the impact of taxation should not be construed as offering tax advice on the tax consequences of investments. As with any investment having potential tax implications, clients should consult with their own independent tax adviser.

This report may provide addresses of, or contain hyperlinks to, Internet web sites. CIBC World Markets has not reviewed the linked Internet web site of any third party and takes no responsibility for the contents thereof. Each such address or hyperlink is provided solely for the recipient's convenience and information, and the content of linked third-party web sites is not in any way incorporated into this document. Recipients who choose to access such third-party web sites or follow such hyperlinks do so at their own risk.

Although each company issuing this report is a wholly owned subsidiary of Canadian Imperial Bank of Commerce ("CIBC"), each is solely responsible for its contractual obligations and commitments, and any securities products offered or recommended to or purchased or sold in any client accounts (i) will not be insured by the Federal Deposit Insurance Corporation ("FDIC"), the Canada Deposit Insurance Corporation or other similar deposit insurance, (ii) will not be deposits or other obligations of CIBC, (iii) will not be endorsed or guaranteed by CIBC, and (iv) will be subject to investment risks, including possible loss of the principal invested. The CIBC trademark is used under license.

© 2006 CIBC World Markets Corp. and CIBC World Markets Inc. All rights reserved. Unauthorized use, distribution, duplication or disclosure without the prior written permission of CIBC World Markets is prohibited by law and may result in prosecution.